

# Key Stage 4 Parent Handbook 2022-2023

The most important gifts you can give your child are a quality education and the values that will guide them through life Sunny Varkey









# **Contents**

School Contact Details	
Welcome to the Secondary Section of The British International School Madi	inaty3
Vision and Goals	
School Calendar	
The School Day, Attendance and Punctuality Error! Bookma	rk not defined.
Essential Classroom Equipment	5
Before School and at Break and Lunchtime - Where should I be?	6
The Student Diary	rk not defined.
Our Positive Achievement Strategy	11
Assessment	
Extra-Curricular Activities	13
The House System	13
Driving motorised vehicles to school	14
Behaviour on School Buses	14
Bullying	15
The British International School Uniform	17
Who should parents contact in the secondary school?	20
Parent/Student agreement	
Study skills	20
links to the curriculum 22	
Curriculum map	

# **School Contact Details**

Address: The British International School

Talaat Moustafa Road,

Madinaty City, Suez Road,

Cairo, 19511 Egypt

Telephone: +201022230013/14/15/16 Website: www.bism-cairo.com

Email: frontdesk@bism-cairo.com Facebook: facebook.com/BISMCairo

# Welcome to the Secondary Section of The British International School Madinaty

Dear Students and Parents,

This booklet, and the information it contains, is designed to ensure that your child has every opportunity to make a smooth transition from Primary to Secondary education. It acts as a guide to how the school operates during Key Stage 3 (Years 6, 7 and 8) and how your child can benefit from the high-quality British education we offer.

In this handbook you will find lots of useful information, ranging from the timings of the school day to who to contact if you have a need to discuss a particular issue. Please take the time to read through this and discuss it with your child. Look after this booklet as you may need to refer to it at various times during your child's time with us!

You have chosen The British International School because of our particular model of education, taught through the medium of the English Language. To ensure that your child is able to benefit from their opportunities here, we insist that only English is spoken in school (The obvious exceptions will be when students are speaking to an Arabic teacher or speaking the target language in French.) Students need to develop their subject vocabulary and clear diction by speaking English as much as possible both in school, with their teachers and peers, and at home. We depend upon the partnership between school and home to work towards our shared goal of fluency and accuracy in English. This is a highly desirable life skill which should also lead to easy comprehension of examination questions and the ability to answer in good English as the Examination Boards demand. In this way, students should achieve their true academic potential in the British examinations.

We at The British International School Madinaty regularly review and update our procedures and methods to ensure every child attains the best they can. We believe that education demands a partnership between

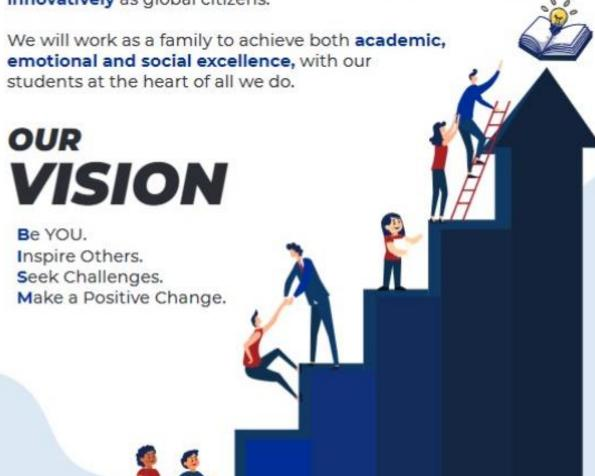
We look forwa endeavours her			your sons	s and (	daughters	every	success in	their
Dr. Samantha D Head of Second								
nead of Second	ai y							

# OUR MISSION

We want BISM to be the school of choice for staff, students and parents.

A place where everyone feels secure, valued, accepted and able to grow by learning.

Emerged in an inclusive culture that encourages us all to **think** innovatively as global citizens.



# **Our Values**



# GEMS EDUCATION | OUR VALUES

Our values are at the heart of everything we do...



CARE

I respect the needs of my stakeholders. I will ensure they feel listened to and cared for. I dream big, setting ambitious goals, aiming to be the best at what i do.





I am a team player. I work with the bigger picture in mind. I put the team's needs ahead of my own. My open minded curiosity fuels my love for learning. I ask questions &listen so that I continuously learn &improve.



# School Calendar 2022-2023







Aug 2022									
S	M	Т	W	Т	F	S			
	1	2	3	4	5	6			
7	8	9	10	11	12	13			
14	15	16	17		19	20			
	22		24		26	27			
	29		31						

Feb 2023									
M	Т	W	Т	F	S				
		1	2	3	4				
6	7	8	9	10	11				
13	14	15	16	17	18				
20	21	22	23	24	25				
27	28								
	6 13 20	M T 6 7 13 14 20 21	M         T         W           1         1           6         7         8           13         14         15           20         21         22	M         T         W         T           6         7         8         9           13         14         15         16           20         21         22         23	M         T         W         T         F           1         2         3           6         7         8         9         10           13         14         15         16         17           20         21         22         23         24				

Sep 2022									
S	M	Т	W	Т	F	S			
				1	2	3			
4	5	6	7	8	9	10			
11	12	13	14	15	16	17			
18	19	20	21	22	23	24			
25	26	27	28	29	30				
25	26	27	28	29	30				

	Mar 2023									
S	M	Т	W	Т	F	S				
			1	2	3	4				
5	6	7	8	9	10	11				
12	13	14	15	16	17	18				
19	20	21	22	23	24	25				
26	27	28	29	30	31					

		0	ct 202	22		
S	M	Т	W	Т	F	S
						1
2	3	4	5		7	
9	10	11	12	13	14	15
16	17	18	19	20	21	22
23	24	25	26	27	28	29
30	31					

Apr 2023									
S	M	Т	W	Т	F	S			
						1			
2	3	4	5	6	7	8			
9	10	11	12	13	14	15			
16	17	18	19	20	21	22			
	24	25	26	27	28	29			
30									

Nov 2022								
S	M	Т	W	Т	F	S		
		1	2	3	4	5		
6	7	8	9	10	11	12		
13	14	15	16	17	18	19		
20	21	22	23	24	25	26		
27	28	29	30					

May 2023										
S	M	Т	W	Т	F	S				
	1	2	3		5	6				
7	8	9	10	11	12	13				
14	15	16	17	18	19	20				
21	22	23	24	25	26	27				
28	29	30	31							

Dec 2022									
S	M	Т	W	Т	F	S			
				1	2	3			
4	5	6	7	8	9	10			
11	12	13	14	15	16	17			
18	19	20	21	22	23	24			
25	26	27	28	29	30	31			

Jun 2023									
S	M	Т	W	Т	F	S			
				1	2	3			
4	5	6	7	8	9	10			
11	12	13	14	15	16	17			
18	19	20	21	22	23	24			
25	26	27	28	29	30				

Jan 2023						
S	M	Т	W	Т	F	S
1	2	3	4	5	6	7
8	9	10	11	12	13	14
15	16	17	18	19	20	21
22	23	24	25	26	27	28
29	30	31				

Jul 2023						
S	M	Т	W	Т	F	S
						1
2	3	4	5	6	7	8
9	10	11	12	13	14	15
16	17	18	19	20	21	22
23	24	25	26	27	28	29
30	31					

### **GEMS Egypt British International Schools** Academic calendar 2022/2023

ELT return to school	Sunday 14th August
New Staff arrival	Wednesday 17th August
All staff return to school	Sunday 21st August
Provisional Results day for	;
Cambridge AL/AS	Thursday 11th August
Cambridge IGSCE/OL	Thursday 18th August
Edexcel IAL/IAS	Thursday 18th August
Edexcel IGSE	Thursday 25th August
Te	erm 1
New Parent Orientation Da	ay Monday 12 <sup>th</sup> September
Meet the teacher Day	Tuesday 13th Septembe

Wednesday 14th September Sunday 18th September Start of term 1 Armed Forces PH Thursday, 6th October Sunday 8th October Prophet Mohamed's

Birthday PH

Mid-term break 9th & 10th October Term 1 ends Thursday 15th December Winter Break 18th December 2022 to 8<sup>th</sup> January 2023

Coptic Christmas PH Saturday 7th January 2023

Term 2

Start of term 2 Sunday 8th January Revolution Day PH Thursday 26th January Mid-term break 26th February to 2nd March Ramadan begins Thursday 23rd March Term 2 ends Thursday 13th April 16<sup>th</sup> to 20<sup>th</sup> April Spring break Eastern Easter PH Sunday 16th April Sham El Nessim PH Monday 17th April Eid El Fitr PH 21st to 23rd April

Term 3

Start of term 3 Monday 24th April Thursday 27th April Sinai Liberation Day

Labor Day Thursday 4th May Term 3 ends Monday 26th June Eid Al Adha PH  $27^{th}$  to  $29^{th}$  June

Start & End of term dates
School Holidays
Public Holidays (PH)
Holy month of Ramadan
New Parents Orientation Day
Meet the teacher Day
Provisional Results day for IGSE/AL
Staff only days

# The School Day, Attendance and Punctuality

# **Secondary School Timings**

**Registration** 07:45- 08:00 - Students must arrive at school before 07:45 in order to be punctual for registration, during which they will perform the national anthem.

Students entering their form room after 07:50 are marked late in the register.

# The school day

Registration	7:45 am – 8:00 am
Period 1	8:00 am – 8:45 am
Period 2	8:45 am – 9:30 am
Break	9:30 am – 9:50 am
Period 3	9:50 am – 10:35 am
Period 4	10:35 am – 11:20 am
Period 5	11:20 am – 12:05 pm
Lunch	12:05 pm – 12:45 pm
Period 6	12:45 pm − 1:30 pm
Period 7	1:30 pm – 2:15 pm
Period 8	2:15 pm – 3:00 pm

### Attendance

Full attendance whether this is by virtual learning or physically attending school, is vitally important so that your child can benefit fully from their time at school. It is the student's responsibility to make up for lost time and to catch up with missed work. All lessons and work should be available on phoenix classroom. Parents should avoid making holiday arrangements during term time as this will undoubtedly have a negative effect on their child's progress.

Please do not assume that because examinations are completed that the school year is finished. A lot of preparatory work begins for the next academic year immediately after the end of year examinations. This is especially important at the end of year 8 when students will be starting work immediately for the IGCSE examination courses.

Parents are asked to inform the school, by phone, on the first day of absence. Failing this, the school will contact parents on the second day of absence. On their return to school, the student must bring a note of explanation, written in the student diary.

Please note that it is a Ministry of Education requirement that all students must attend 85% of all lessons in order to be accepted for entry to public examinations.

In our view, if a student misses 15% or more of their education, they will have serious problems catching up with work missed. Although the lesson content is available on phoenix classroom the actual lesson cannot be repeated, and there is no substitute for being present when the teacher introduces the work. Participating in discussions and contributing to question and answer sessions are an essential part of learning. Clearly, if a child is ill they must stay at home but this is generally a rare occurrence.

# **Punctuality**

As we all know, punctuality is extremely important in a large organisation. Students need to learn self-discipline and how to organise their time efficiently. These are essential skills for later life and for the world of work. In the modern world, poor timekeeping suggests a casual, irresponsible attitude to work and usually results in lost pay. In school it also signals a lack of respect for teachers and students whose work is disrupted by students arriving late. We want our students to build a good reputation for their serious approach to their education and develop habits which they will continue to benefit from in later life.

Students can enter the school through gate 2 from 07:30. During the current COVID-19 situation students will go directly to their form room. Registration starts at 07:45 and students who arrive after 07:50 will be marked late and sanctions may be applied. The Ministry of Education requires all students with Egyptian or dual nationality to attend the playing of the National Anthem at the beginning of the school day and so this will be done during registration every day at 07:55.

If a student is exceptionally late and misses registration when key information is issued for the day, this is more serious. Lessons begin at 08:00 and students arriving after this time must be signed in at reception. The Assistant Head will then be made aware each week of students who have arrived to school late. If a student is late three times after 07:50, sanctions will be imposed. It is important that parents support the school in this and arrange transport to ensure that students arrive in school on time.

# **Essential Classroom Equipment**

STUDENT DIARY 4GB flash drive

Scientific calculatorPensProtractorPencilsSet SquareRulerCompassRubberPencil SharpenerColours

Pencil case Pair of small, in-ear headphones for ICT

Glue Scissors

Students must bring a full set of essential equipment every day. Lost or damaged items must be replaced promptly to avoid causing problems in lessons. The work of a whole group can be adversely affected if a student is without the item required for a particular activity.

The pencil case is vital to keep the equipment together and to keep it clean and in good condition. Good personal organisation is important in school where students have to pack up quickly to move on to the next lesson. It is also a signal that a student values their belongings and knows how important it is to be self-reliant and well-prepared.

# Before School and at Break and Lunchtime - Where should I be?

The next page is addressed to students and tells them where they should be when they are in school.

# Where should I be?

During the school day, the school is responsible for your safety and, so that the staff can fulfil their responsibilities, we need to know where you are at all times of the day. Your timetable tells you exactly where you will be during normal lesson times but where should you be at other times? The following timetable explains exactly where you should be at these other times of the day.

# Arriving at school

Students should arrive in school, properly dressed in the correct school uniform, wearing a face mask. Before school, no Secondary students should be in the building unless using the toilets on the ground floor.

07.30 – 07.45 students should enter through gate 2 and go directly to their form.

07.45 - 08.00 Students attend morning registration.

# **Lunch time**

Students are allocated a position either on the field or in the Quad Area

NB. Some areas are 'out of bounds' ie. forbidden to students. These include:

- the Swimming Pool, unless accompanied by staff for a lesson
- the area behind the stages in hall
- the car parks
- the Primary corridors
- the Reception seating area.

Secondary students should not be inside the building unless they are using the toilets or they have been instructed to keep an appointment with a teacher.

During lesson times, all students should be in classrooms unless they have permission from their teacher.

When moving around the school, students must walk on the left and remain only use the Secondary corridors and stairs.

At the end of the school day, students should leave the site promptly and calmly, still properly dressed in our school uniform. The area around the school is often congested with traffic and parked cars so students must behave sensibly. Acting in a safe and responsible manner and taking care of younger students will contribute to the good reputation of the school.

# Absence

We are requesting that parents either email, call reception or send a message via phoenix classroom to explain the reason their child is absent from school.

### Homework

Homework is an essential part of the Secondary curriculum. Students need a quiet place to work with a chair and table but without distractions such as mobile phones, TV, loud music or the internet. Of course, use of the internet is sometimes expected for homework but parents must monitor this carefully to make sure that students are on task. Parents can see the homework set by checking the phoenix classroom along with the date it is due. They can then help students to plan their time and check that homework is done, ensuring that deadlines are met. Concerns about homework can be raised through phoenix classroom or by sending an email to the tutor or subject teacher.

# **Our Positive Achievement Strategy**

Pupils will be expected to:

- conduct themselves around the building in a safe, sensible manner and show regard to others
- arrive on time to lessons, ready to learn with the correct materials and equipment
- follow reasonable instructions given by the teacher
- behave in a reasonable and polite manner to all staff and pupils
- complete all class work and homework in the manner required
- show respect for the working environment
- follow the school rules (e.g. uniform, no chewing, one ball rule etc)
- speak English only inside the school building (apart from Arabic or French lessons).

In the Secondary school at BISM, we follow a points system:

• Positive points are recorded on the phoenix classroom and converted into house points.

# Positive points are awarded for things such as:

- Showing an act of kindness
- Showing an act of respect
- Exceptional effort
- Excellent or improved behaviour
- Showing self-learning skills that exceed age level
- Volunteering, e.g., School Council, Parties, Bake Sales...etc.
- For outstanding individual pieces of work or contributions in class
- Won class-based competition

### Assessment

As you are aware, in the British education system, we regularly assess students to establish what they have learned and to help teachers to plan future learning opportunities. We train students from Year 6 to prepare well for tests and exams, to bring the correct equipment in a clear plastic bag, to be honest and to follow the rules which are the same for all. Sanctions will be applied if the rules are broken.

Assessment will take place in a number of different forms. This may be tests, project-work or an on-going extended piece of writing. Students are assessed using a range of criteria relating to skills, knowledge and understanding in each subject. At Key Stage 3, students will receive an attainment grade for each assessment that is also linked to a threshold. The table below shows the grades that we use.

Grade	Threshold			
<b>A*</b>	Exceptional Performance			
A	Washing howard assessed level			
В	Working <b>beyond</b> expected level			
С	Working <b>at</b> expected level			
D	W			
E	Working <b>towards</b> expected level			
F	Working below expected level			
G	Working <b>below</b> expected level			

Many students may achieve a Grade C. This means that they are working at the appropriate level for their year group and are meeting the required expectations. This may be the case especially for "new" subjects such as Geography and History, where students may not have studied them as discreet subjects before. Students should always work hard and strive to improve their grade as the year progresses. Speed of progress may be tempered by English Language acquisition and though progress might be slow at first, students usually make significant leaps later on.

Teachers will constantly monitor and track students' progress and will intervene where necessary.

An effort grade will also be given as shown in the table below.

Grade	Description
Α	Excellent
В	Good
С	Satisfactory
D	Unsatisfactory

Even if a student achieves a Grade E for attainment, it is still possible to get a Grade A for effort, and so students should always exert the maximum amount of effort possible.

# **Mobile Phones**

Mobile phones are not allowed to be used in school. If a child wishes to bring a mobile to school it should be turned off and placed in the bottom of their school bag. Parents who need to relay an urgent message to a student can do so by calling reception. Students who need to relay an urgent message to a parent can ask for permission to call home.

As a general rule, if mobiles phones are seen or heard, they will be confiscated and parents will be required to collect them from reception at the end of the next working day. If the incident is repeated the mobile phone will be confiscated for a whole week and to the parents at the end of the seven days period.

# **Extra-Curricular Activities**

The Secondary School ECA programme operates after school until 16.00, on Mondays and Wednesdays. The students are given a choice of activities. These have previously included football, basketball, cricket, softball, tennis, table-tennis, cooking, jewellery making, painting and mask making. Students select a new activity at the start of each term. The purpose is to broaden their learning experience and have fun but of course punctuality, dress code and commitment are still very important.

# **The House System**

The House System is used in the Secondary School to promote sporting and academic competition and teamwork. There are four houses: ruby, diamond, topaz and emerald

The students are put into a house at the beginning of Year 6 and remain in that house until they leave the school. All the teachers are also allocated a house when they arrive and they help in the selection, coaching and support of teams. House meetings are organised before the various competitions which take place throughout the year. A number of these competitions take place on the school field at lunchtimes and these are great vocal occasions!

House Points are also awarded for academic work, effort, attainment, participation etc. beyond our normal expectations. Individual certificates are awarded each term and at the end of the school year the House with the most house points receives a trophy. There are also trophies for some of the inter-house competitions.

# **Driving motorised vehicles to school**

We understand that there are laws and age requirements governing the licensing of drivers and that none of our students are currently eligible for this. We expect students and families to comply with the law, particularly when the students are in our school uniform.

We have made it clear to students at BISM that it is forbidden to drive a motorised vehicle to or from school or near the school. It is also forbidden to drive anywhere on school business or to drive while wearing our school uniform. The school cannot be associated with law breaking.

If students ignore the school rule and the law, we regret that we will have to suspend their place at The British International School, Madinaty.

If your son or daughter reaches the age of 18 and you wish them to drive to school, please provide us with a photocopy of their valid driving license and a letter from you saying you give them permission to drive and that you take full responsibility for any injury or damage caused by vehicle or driver.

# **Behaviour on School Buses**

Orderly conduct on school transport is essential both for the safety of the students and for the good reputation of the school.

For travel between home and school, the school assigns a supervisor to each bus and it is their responsibility to ensure that all students behave in a sensible manner.

The bus supervisor will assign a seat to each student. Students must remain seated, wearing their seat belt for the duration of the journey. Students must cooperate with the supervisor, driver and any other adult on the bus, speak politely and avoid shouting or otherwise annoying other passengers. In particular, for safety reasons, students must not lie across the seats or open windows without permission. Litter must be taken home.

Should any student misbehave in any way, the incident will be reported, in writing, to the school by the bus supervisor. Repeated or serious incidents will result in bus privileges being withdrawn on a temporary or permanent basis. Students will be made clear of the terms of using the bus at the beginning of the year.

# Disciplinary procedure for misbehaviour on school transport (to and from school)

**First Incident:** The bus supervisor records the incident and sends the report to the transport manager. The report is translated and logged and sent to the Tutor and Principal who will then meet the student. The incident is discussed with the student and a warning is written in the diary to inform parents.

**Second Incident:** The same process above is repeated with a Yellow letter of warning being sent home in the diary to inform parents, a further complaint will result in a ban from the bus. Some further sanctions may be applied by the school to deter a repeat of this behaviour such as a ban from a house competition or school trip.

**Third Incident:** On receipt of a third complaint, the Principal will issue a standard letter to parents, withdrawing the pupil from school transport for 5 school days; a copy is sent to the Transport Manager, via reception.

Any further incident will cause the student to be withdrawn from school transport for the rest of the term and may result in a permanent ban.

Should a student be involved in a very serious incident on a school bus, they may have school transport withdrawn permanently.

For travel between pick up points and school or on a school trip, the same high standards of behaviour are expected. Misbehaviour on the bus will attract the same sanctions as misbehaviour in lessons. Dangerous behaviour, or behaviour likely to have an adverse effect on the school's reputation, could result in a ban from attending school trips or events that require transportation.

# **Bullying**

The following is a part of our Anti-bullying policy:

We believe that all forms of bullying among adults or children are anti-social, unacceptable and wrong. We must respond to all instances of bullying. Incidents must be brought out into the open so they can be discussed and strategies agreed to help resolve the problem. If we don't talk about bullying, we support the bullies.

# What is Bullying?

Bullying is not the same as 'falling out with friends' or the small frictions which occur as young people mingle. Rather it is targeted, usually repeated, sometimes persistent behaviour intended to hurt someone physically or emotionally. Bullying is about power. Those being bullied feel powerless to stop it.

Children mirror the behaviour they receive. So, to combat bullying we need emotionally literate and aware adults to show children, by example, how to treat each other with respect, tolerance and care.

[After J C Piech 24.03.13]

Bullying can involve race, colour, religion, nationality, gender, special educational needs and can take many forms including:

- 1. Physical: e.g. hitting, kicking, taking or hiding belongings.
- 2. Verbal: e.g. name calling, teasing, insulting, writing unkind notes or emails.
- 3. Emotional: e.g. spreading rumours, excluding from groups, tormenting, staring.

- 4. A combination of the above: e.g. extortion (forcing someone to give up money or belongings) or intimidation (making someone frightened because of threats).
- 5. Cyber bullying eg. by mobile phone, messaging services, social networks, internet.

# **Signs of Bullying:**

Parents and teachers have a responsibility to investigate signs of distress in pupils as well as responding to reports of bullying. The following types of behaviour may be symptomatic of bullying:

- a) obvious signs of distress such as tearfulness or a constantly miserable expression
- b) an unwillingness to come to school
- c) frequent headaches, stomach aches or complaints of feeling generally unwell
- d) demands for money
- e) physical signs (bruises etc)
- f) isolation from other children
- g) a sudden deterioration in standards of work
- h) a reluctance to leave the classroom at the end of the lessons or at the end of the school day
- i) a tendency to stay close to staff during breaks
- j) damage to student property
- k) uncharacteristic behaviour

# **Bullies and targets**

Any one might be a target for a bully but the characteristics or experience of some children may make it more likely that they will bully or be bullied. Some may be both bully and someone who is bullied. It is important to involve all those involved in an incident when seeking a solution, silent witnesses too.

# Potential bullies may:

- display anti-social/poor behaviour, intrusiveness or a tendency to spread gossip
- be arrogant
- be large or small for their age
- be physically stronger
- underachieve
- be targets of bullying by parents/siblings/relatives

# Potential targets may:

- lack close friends
- be shy
- have an over-protective family environment
- belong to a minority ethnic group

- have a disability
- have special educational needs
- not speak Arabic

# **Assertiveness Guidance/Training**

We can help potential victims/bullied pupils to develop greater range of skills and responses when caring for themselves. Children can develop the confidence to take control of situations using responses which "de-escalate" conflicts. When bullied pupils use these strategies, they can reduce the risk of future bullying.

# Encourage students to tell about bullying.

It is important that we create an atmosphere in school where anyone who is being bullied, or others who know about it, feel that they will be listened to, and that action taken will be swift and sensitive to their needs. Telling an adult can be direct and open or indirect and anonymous. Everyone must realise that not telling supports the bully. There are often several groups involved in an instance of bullying, the target, the bully, the friends of the bully who may take an active part and the silent observers.

### Action

We treat all reports of bullying seriously and will involve the target, the bully and the observers in a discussion process to seek a solution which helps avoid future bullying. Where the incidents are persistent or cause serious harm, we will involve parents in the process.

### The British International School Uniform

All students are expected to wear the school uniform purchased from the designated shop. Most items will show the BISM logo. Photographs can be seen on the website <a href="www.bism-cairo.com">www.bism-cairo.com</a>. The uniform must be clean, ironed and of a suitable size and length; skirts and skorts must be worn on the waist and reach the knees. Shirts must be tucked in.

If a student cannot wear an item of uniform on a particular day, parents should explain this to the tutor by writing in the diary. Without such a note of explanation, students risk being sent home. NB. Jeans are never acceptable in school.

No jewellery is permitted except a small pair of earrings and a watch. Long hair should be off the face and tied back if necessary.

Seniors are allowed to wear senior shirts and jackets provided that they have school pants on.

### **Lost and Found**

Everyone loses things now and then. When students lose something, they can look for it in the Lost and Found. When students find something that belongs to someone else, they can take it to the Lost and Found.

- 1. Putting your name and form on your jackets, sweaters, and other personal possessions will make it easy to find them and return them to you in case you lose them.
- 2. Items that you don't need for school, especially valuable ones, are best left at home.
- 3. Check for your lost item in the last place you had it. Perhaps it's in the classroom you were just in, so check around your seat and ask the teacher.

If you don't find it, check the Lost and Found .Check once right away. If you don't find it there, check again later or in a day or two because somebody might have found it and turned it in.

4. If still not found, inform your form tutor

# Who should parents contact in the secondary school?

- If the matter relates to a particular subject, parents should contact the subject teacher. If the matter remains unresolved, they should then speak to the Faculty head or the head of key stage.
- For all other matters, parents should contact the tutor. If this matter remains unresolved, parents should contact Key stage heads.
- On the rare occasions that the enquiry has still not been satisfactorily answered, parents should be referred to Dr. Samantha Daisley, Head of Secondary.

# **Home-School Agreement**

The aim of our Home-School agreement is to make clear to parent/carers, students and staff that they all have an equal part in developing successful young adults. The success of each student will be built upon a mutual and supportive partnership between home and school.

We ask that you carefully read the agreement below and the behaviour policy with your child.

# Pupils are expected to:

- have a positive work ethic and meet all deadlines.
- Enter classes, quietly and with a readiness to work.
- behave correctly to promote a positive image of the school in the community.
- act as a role model to younger students.
- wear the correct school uniform.
- arrive to every lesson fully equipped.
- arrive punctually to registration and lessons.
- Move through the school sensibly and with the minimum amount of noise so as not to disturb other classes.
- be respectful, polite and courteous to all members of the school and community.
- Respect other people beliefs.
- take responsibility for their actions.
- respect the property of the school and others.
- arrive punctually to registration and lessons
- wear the correct school uniform
- hand all correspondence to parents on the day of issue (envelops addressed to parents should not be opened.
- use English (except during Arabic and French lessons) while on the school premises (including the buses) as a means of inclusion.
- ensure that mobile phones are turned off and are not used during the school day.
- never use any device to record or photograph others without their permission.

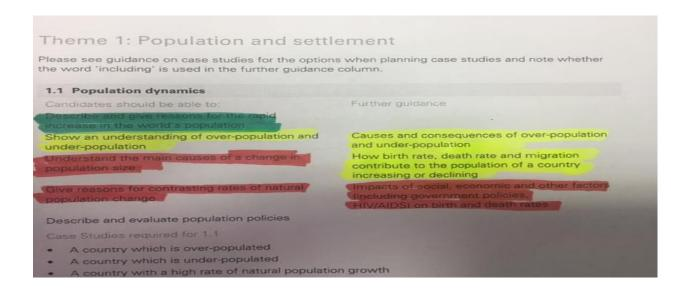
Students signature:	Date:

# **Study Skills**

The following information is a guide to help students study and revise throughout their IGCSE courses. Your child's teacher will provide help and advice about how to study and revise in their particular subject in order for students to be as best prepared as possible by the time they reach the end of Key Stage 4. There will be opportunities for you to discuss your child's progress at Parents' Evenings and you will be informed by your child's teacher if there are any issues or concerns, though please do not hesitate to contact us if you have any questions.

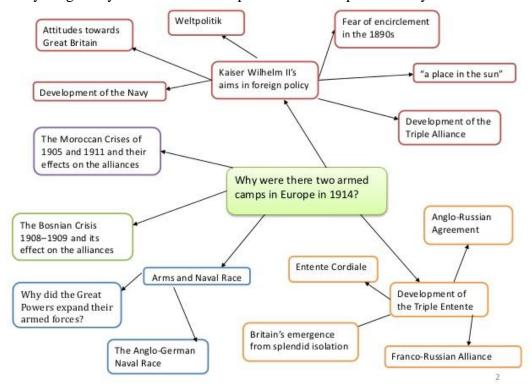
# The following study tips are aimed at IGCSE students to help them study and revise for tests and examinations:

- Remember, by the end of your IGCSE courses in year 10, you will have to sit for the external exams from the British council
- In order to revise this properly, you need to start revising early and in an organised manner.
- One way to start is by collecting the syllabus for each of you subjects (available in this handbook).
- Once you have the syllabus for each subject, a good way of prioritising your revision is to use a traffic light system. Basically this means choosing three highlighters (red, yellow and green are good ones to use). Highlight the content that you have difficulty with in red, the things that you need some help with in yellow and the content that you are happy with, in green. Below is an example of how you might do this.



- Once you have gone through each syllabus, you can then write/copy & paste the points you
  have highlighted in red onto one sheet so that you know which topics you need to focus on
  for each subject.
- You are now ready to revise!

- There are a number of different ways to revise. Look at the ideas below and find out which ones are best for you. However, you shouldn't just read through your notes/textbooks as you are unlikely to retain any of the information this way.
- Making notes of the key words/concepts: you can write these notes on cards so you can easily review them. You could also write them on post-it notes and place them around your house in rooms that you go in frequently (e.g. your bedroom, on the fridge etc).
- **Mind Maps** these can help summarise a topic on one page so that you can view everything easily. Below is an example of a mind map for History.



- Past papers: answering past papers is another good way of revising as you also get to
  practise the types of questions that may come up in your exam. Try to answer some past
  papers under timed conditions so that you practise answering the questions in the same
  amount of time that you will have in the actual exam.
- **Revise with a friend**: by doing this, you may help each other with some concepts that you're having difficulty with and you can also test each other. However, be careful not to get distracted & talk about other things!
- **Talk to your teachers** teachers are there to help you! Don't be afraid to speak to your teachers to ask for help with anything that you are finding difficult.

Closer to your examinations, you should draw up a revision timetable so that you can revise in an organised manner. Below is an example of a revision timetable.

Suggested Times	Sunday	Monday	Tuesday	Wednesday	Thursday
18:00 - 19:00	Maths	Geography	Physics	ICT	Maths
19:15 – 20:15	French	Business	Economics	Biology	Geography
20:30 - 21:00	History	Chemistry	Computer Science	English	Chemistry

# Other useful hints and tips:

- Revise in a quiet place to avoid any distractions.
- Switch off all social media/notifications or any other unnecessary distractions.
- Make sure you eat well and take regular breaks.
- Go to bed early and get a good night's sleep the night before a test or examination.
- Take one night off a week to do something that you enjoy. This will help you refocus.

# Curriculum

# **IGCSE & A Level Programme of Study**

- In Year 9, students will begin the first year of their IGCSE courses in the core subjects of English, Maths and the three Sciences (pre IG).
- In addition to this, they will also take lessons in Computing, Humanities, French, Art and Business during Year 9 when they are not studying their IGCSE courses. This will help with continuity of these subjects if they decide to choose them for IGCSE in Year 10.
- Year 9 students will sit the external PRE-IGCSE's (CIE) in English, Maths and Science at the end of the academic year.

- In Year 10, students will follow their options schedule and sit for exams in June 2022
- In Year 11 they will . In addition, they will have the opportunity to take AS levels in English, Maths and the Science subjects, as they will have already completed their IGCSEs in these subjects.
- At the end of Year 11, they will sit their final IGCSE examinations in their non-core subjects, as well as any AS levels that they have chosen to study.
- In Year 12, they could then complete full A levels in the subjects thy started at AS in Year 11, as well as doing some AS levels in other subjects (Business, French etc).
- Students could also have the option of just concentrating on their non-core l IGCSE subjects in Year 11 and then taking AS Levels in Year 12, depending in their university entry requirements (see below).

One of the main advantages of this revised programme is that students will no longer sit the final examinations for all eight IGCSE subjects in one examination session. Rather, they will sit final examinations in up to five subjects at the end of Year 10 and the rest will be taken at the end of Year 11.

Should you have any further questions about this, please do not hesitate to contact me.

# **Year 10 Options**

Students can choose one subject from each block in addition to maths and English

Option1	Option 2	Option 3
Arabic IG	Accounting IG	Business IG
Art IG	Business IG	
Biology IG	Chemistry IG	French IG
Global		
prespectives IG	Sociology IG	ICT IT
	Travel and	
Physics IG	Tourism IG	
	Computer Science	
AS chemistry	IG	

# Year 11 and 12 options

Options ( 2022/2023)

Option1	Option 2	Option 3	Option 4	Option 5
	Accounting		Sociology	Computer
Arabic IG	IG	Business IG	AS	Science AS
			AS	
Art IG	Business IG		English	AS Biology
Biology IG	Chemistry IG	French IG	AL Arabic	IG Lit
Global				
prespectives			AS	IG
IG	Sociology IG	ICT IT	Business	economics
	Travel and			AS
Physics IG	Tourism IG		AS Math	Psychology
	Computer		Biology	
AS chemistry	Science IG		A2	Maths A2
	AS Physics			

It is important to check each syllabus regularly to ensure that you are aware of all of the subject content. Students will be given the syllabus for each subject by their teachers and you can find each IGCSE syllabus on the CIE/Edxecel websites at the addresses below.

http://www.cie.org.uk/programmes-and-qualifications/cambridge-secondary-2/cambridge-igcse/subjects/

 $\underline{https://qualifications.pearson.com/en/qualifications/edexcel-international-gcses-and-edexcel-certificates.html}$ 

 $\underline{https://qualifications.pearson.com/en/qualifications/edexcel-international-lower-secondary-curriculum.html}$ 

More about the courses you child will undertake along with a detailed curriculum plan can be found on phoenix classroom.